16/26 **SERIES**

COMPACT & STANDARD MODULAR

AIR PREPARATION SYSTEMS



WILKERSON FILTERS, REGULATORS AND LUBRICATORS















CB7
Filter/Regulator-Lubricator

ACCESSORIES & OPTIONS



Bowls

Integral plastic bowl and metal bowl guards with quick disconnect safety latch are standard and suitable for most applications. Metal bowls are also available with or without integral liquidlevel indicator. Metal bowls are recommended where materials or temperatures harmful to plastic bowls are present.



F-Series 5 micron



M-Series 0.5 micron



M-Series 0.01 micron



0.01 micron

Modular Manifold Blocks

Multiported manifold blocks for increased design flexibility. Manifold blocks can be installed either after the filter or regulator, providing three additional 1/4" NPT tapped auxiliary ports. Inlet/outlet ports are nonthreaded.

Modular Sleeve with and without Mounting Brackets

Our unique modular sleeve design easily and quickly connects one or more units and accessories together without pipe nipples. Hand tightening the threaded pin provides a tight seal between units. Brackets are designed for mounting a single unit or combination of units directly to a flat surface. The brackets prevent excessive unit vibration or sag in the air supply line.



F Series

Standard 5 micron rated depth-type element provides superior removal of solid particles and bulk liquids. ①

M Series

Standard 0.5 micron coalescing filter element for high efficiency removal of water and oil aerosols and solid particulate contaminants down to 0.5 ppm/wt at 86°F. Our Type-C.01 micron filter element is available as an option. 2 3

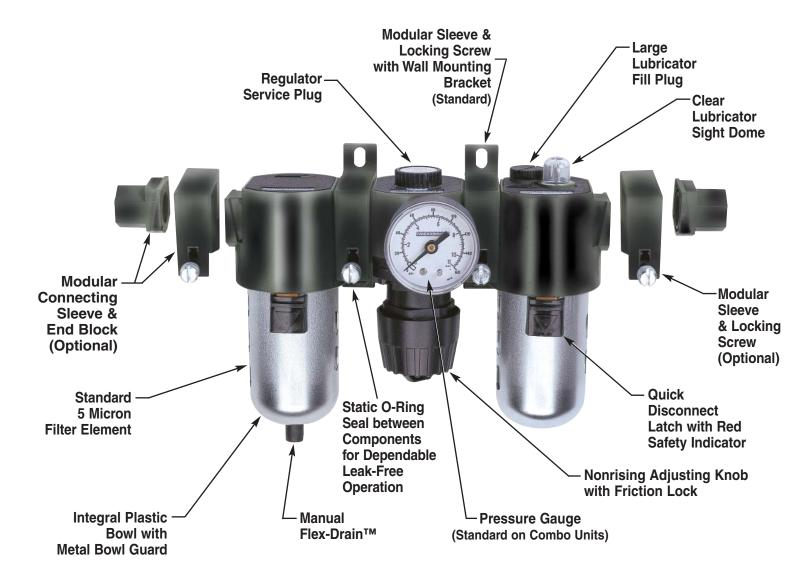




- "M" Series Coalescing Filters, with Type "C" 0.01 micron
- (1) "F" Series Filters, Type "A" 5 micron elements: (3) All Wilkerson Type "A" 5 micron elements **meet or** exceed ISO Class 3 for maximum particle size and concentration of solid contaminants.
- "M" Series Coalescing Filters, with Type "B" 0.5 micron elements: All Wilkerson Type "M" Oil Removal (Coalescing) Filters with Type "B" 0.5 micron elements exceed ISO Class 2 for maximum particle size and concentration of solid contaminants, and exceed Class 3 on maximum oil content (ppm/wt).
- elements: All Wilkerson Type "M" Oil Removal (Coalescing) Filters with Type "C" 0.01 micron elements exceed ISO Class 1 for maximum particle size and concentration of solid contaminants, and exceed Class 1 on maximum oil content (ppm/wt).

NOTE: All classes above refer to International Standard Organization (ISO) standard 8573-1:1991(E), pertaining to maximum particle size and concentration of solid contaminants, and maximum oil contents.

MODULAR 16/26 SERIES



Modular Combination Unit

(C16 Shown with optional modular connecting end blocks and sleeves)

Filter/Regulator/Lubricator Features

- Compact flexible design.
- Easy to service.
- Inlet/outlet ports tapped in 1/4", 3/8" or 1/2" NPT or BSPP-G.
- Manual Flex-Drain[™] standard Automatic Mechanical Drain optional.
- Quick disconnect integral plastic bowl with metal bowl guard and safety warning latch.
- Standard 5 micron filtration.
- Balanced regulator valve design for superior regulation characteristics.

- Excellent regulator flow characteristics with minimal pressure drop.
- Lubricator can be filled while under pressure (L16, L26 EconoMist™ units).
- Variable Flow-Guide™ orifice maintains constant oil-to-air ratio, regardless of air flow.
- The 16 and 26 Series use the same Modular Sleeve and locking screw, allowing ease of maintenance and flexibility in installation.

ACCESSORIES & OPTIONS



Safety Shut-off, Lock-out Valves

Exhaust-type safety
valves that conform to OSHA
lockout regulations*, can be installed
immediately upstream of a F-R-L
unit. The ball-type valve operates with
a 1/4 turn from open to shut position.
The valve exhausts downstream
pressure when in the closed position.
Particularly useful for isolation and
depressurizing a downstream
component requiring maintenance
or replacement.

*OSHA 29 CFR Part 1910 — Control of Hazardous Energy Source (Lockout/Tagout)





DrainsAutomatic Mechanical Drain

This optional drain operates under compressed air pressures ranging from a minimum of 15 psig to a maximum 200 psig and 175°F maximum operating temperature.

(Applications above 150 psig or 125°F require the use of metal bowls.)

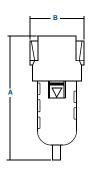
Manual Flex-Drain™

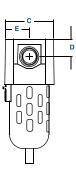
Simply pushing the rubber tip to one side will drain the bowl. It shuts off automatically when released (standard).



Modular Connection End Blocks

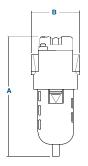
Threaded end blocks are available in five (1/4", 3/8", 1/2", 3/4", 1" NPT) pipe sizes. The modular sleeve allows a single unit or a combination of units to be piped into the air system in the modular mode. This feature allows ease of unit servicing or replacement without disturbing the air line connections.

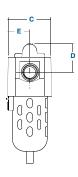




Dimensions

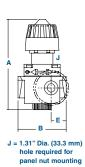
Models	Inches mm	Α	В	С	D	Е
Compact Unit		6.5	3.0	2.6	1.0	1.3
F16-XX-000		165	76	66	25.4	33
Standard Unit		7.4	3.3	3.0	1.0	1.53
F26-XX-000		188	84	76	25.4	38.9

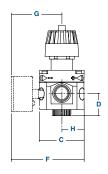




Dimensions

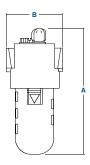
Models	Inches mm	Α	В	С	D	E
Compact Unit		7.5	3.0	2.5	1.8	1.3
M16-XX-000		190.5	76	63.5	46	33
Standard Unit		8.2	3.3	3.0	1.9	1.53
M26-XX-000		208	84	76	48	38.9

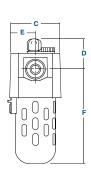




Dimensions

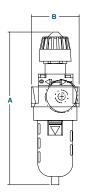
Models	Inches mm	Α	В	С	D	Ε	F	G	Н	J
Compact Unit with R16-XX-000	n Gauge	5.2 132	3.0 76	2.6 66	1.2 30.5	1.02 25.9	4.3 109	2.80 71	1.3 331	1.31 33
Standard Unit with R26-XX-000	n Gauge	6.48 165	3.35 85	3.10 79	1.35 34	1.13 28.7	4.80 122	3.13 79.5	1.55 39.4	1.88 47.8

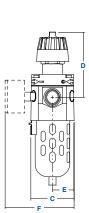




Dimensions

Models	Inches mm	Α	В	С	D	Е	F
Compact Unit L16-XX-000 8		6.66 169	3.0 76	2.62 66.5	1.62 41	1.31 33.3	5.03 128
Standard Unit L26-XX-000 8		7.06 179	3.35 85	3.06 78	1.60 41	1.53 38.9	5.46 139





Dimensions

Models	Inches mm	Α	В	С	D	Е	F
Compact Unit		9.38	3.00	2.64	3.95	1.34	4.18
CB6-XX-000		238	76	67	100	34	106

NOTE: 1.31" Dia. (33.3 mm) hole required for panel nut mounting

MODULAR 16/26 SERIES

SPECIFICATIONS AND ORDERING DATA

Model	Description	Pipe Size NPT	Max. Flow SCFM	Max. Inlet Pressure PSIG*	Max. Temp °F*	Bowl Capacity oz.	Height inches	Width inches	Weight Ibs.	
	COMPACT SIZE "16" SERIES									
F16-02-000	Filter	1/4	63.0	150	125	2.7	6.5	3	1.8	
F16-03-000	Filter	3/8	74.1	150	125	2.7	6.5	3	1.8	
F16-04-000	Filter	1/2	80.4	150	125	2.7	6.5	3	1.8	
M16-02-S00	Coalescing Filter	1/4	37.0	150	125	2.7	7.5	3	1.8	
M16-03-S00	Coalescing Filter	3/8	44.7	150	125	2.7	7.5	3	1.8	
M16-04-S00	Coalescing Filter	1/2	46.1	150	125	2.7	7.5	3	1.8	
R16-02-000	Regulator	1/4	71.5	300	150		5.2	3	1.7	
R16-03-000	Regulator	3/8	80.5	300	150	_	5.2	3	1.7	
R16-04-000	Regulator	1/2	88.0	300	150	_	5.2	3	1.7	
L16-02-000	Lubricator	1/4	36.1	150	125		6.66	3	1.7	
		3/8	58.5	150	125	5		3		
L16-03-000	Lubricator						6.66		1.8	
L16-04-000	Lubricator	1/2	64.0	150	125	5	6.66	3	1.8	
C16-02-E00	Filter-Regulator-Lubricator	1/4	36.1	150	125	2.7, 5**	7.15	11	7.3	
C16-02-E00	Filter-Regulator-Lubricator	3/8	58.5	150	125	2.7, 5	7.15	11	7.3	
C16-04-E00	Filter-Regulator-Lubricator	1/2	64.0	150	125	2.7, 5	7.15	11	7.3	
	STANDARD SIZE "26" SERIES									
F26-02-000	Filter	1/4	81.3	150	125	3.2	7.4	3.3	2.9	
F26-03-000	Filter	3/8	117.8	150	125	3.2	7.4	3.3	2.9	
F26-04-000	Filter	1/2	149.8	150	125	3.2	7.4	3.3	2.9	
M26-02-S00	Coalescing Filter	1/4	55.0	150	125	3.2	8.2	3.3	2.4	
M26-03-S00	Coalescing Filter	3/8	65.5	150	125	3.2	8.2	3.3	2.4	
M26-04-S00	Coalescing Filter	1/2	79.5	150	125	3.2	8.2	3.3	2.4	
R26-02-000	Regulator	1/4	112.0	300	150		6.5	3.35	2.5	
R26-03-000	Regulator	3/8	148.0	300	150	_	6.5	3.35	2.5	
R26-04-000	Regulator	1/2	185.0	300	150		6.5	3.35	2.5	
L26-02-000	Lubricator	1/4	35.0	150	125	10	7.1	3.35	2.4	
L26-03-000	Lubricator	3/8	60.0	150	125	10	7.1	3.35	2.4	
L26-04-000	Lubricator	1/2	128.0	150	125	10	7.1	3.35	2.4	
C26-02-E00	Filter-Regulator-Lubricator	1/4	35.0	150	125	3.2, 10**	8.1	12.35	10.5	
C26-03-E00	Filter-Regulator-Lubricator	3/8	60.0	150	125	3.2, 10	8.1	12.35	10.5	
C26-04-E00	Filter-Regulator-Lubricator	1/2	128.0	150	125	3.2, 10	8.1	12.35	10.5	
	INTEGRAL FILTER/REGULATOR SERIES									
CB6-02-000	Filter/Regulator	1/4	64.0	150	125	2.7	9.5	3	2.4	
CB6-03-000	Filter/Regulator	3/8	70.0	150	125	2.7	9.5	3	2.4	
CB6-04-000	Filter/Regulator	1/2	70.0	150	125	2.7	9.5	3	2.4	
CB7-02-E00	Filter/Regulator-Lubricator	1/4	36.1	150	125	2.7, 5**	9.4	6	5.6	
CB7-03-E00	Filter/Regulator-Lubricator	3/8	58.5	150	125	2.7, 5	9.4	6	5.6	
CB7-04-E00	Filter/Regulator-Lubricator	1/2	64.0	150	125	2.7, 5	9.4	6	5.6	

Units also available with BSPP-G (Threaded Ports) — To order, place "C" in model code position 4, Example: XXX-CX-XXX

ACCESSORIES FOR BOTH SERIES

GPA-95-292	Modular Sleeve	_	_	_	_	_	_	_	.30
GPA-95-968	Modular Mounting Bracket	·—	_	_	_	_	_	_	.20
GPA-95-969	Modular Sleeve with Mounting Bracket		_					_	.52
GPA-95-223	Modular Connection End Block	1/4	_		_			_	.40
GPA-95-224	Modular Connection End Block	3/8	_					_	.30
GPA-95-225	Modular Connection End Block	1/2	_					_	.30
GPA-95-320	Modular Connection End Block	3/4	_						.30
GPA-95-321	Modular Connection End Block	1	_		_			_	.30
GRP-95-973	Automatic Mechanical Drain	1/8	_	200	150				.08
GPA-95-919	Manifold Block	1/4***	_						.64
GPA-95-096	Shut-off Valve (Lock-out Only)	1/4	_						.92
GPA-95-097	Shut-off Valve (Lock-out Only)	3/8	_		_			_	.90
GPA-95-098	Shut-off Valve (Lock-out Only)	1/2							.86
	· · · · · · · · · · · · · · · · · · ·								

^{***3} Auxiliary Ports

^{*} Plastic Bowl units

^{**}Filter, Lubricator

Distributed Worldwide

Wilkerson offers a complete line of innovative fluid power products with features and operating characteristics that meet customer expectations of quality, performance, reliability, and value. Wilkerson representatives are located in most major cities throughout the world with additional manufacturing and sales affiliates in North and South America, Europe, Africa, Asia and the Pacific Rim Basin.

Visit our web site at: www.wilkersoncorp.com



Wilkerson

Pneumatic Division 8676 E. M89 P.O. Box 901 Richland, MI 49083 USA

Customer/Technical Service Tel: (269) 629-2550

Fax: (269) 629-2475





BUY FROM YOUR LOCAL DISTRIBUTOR

